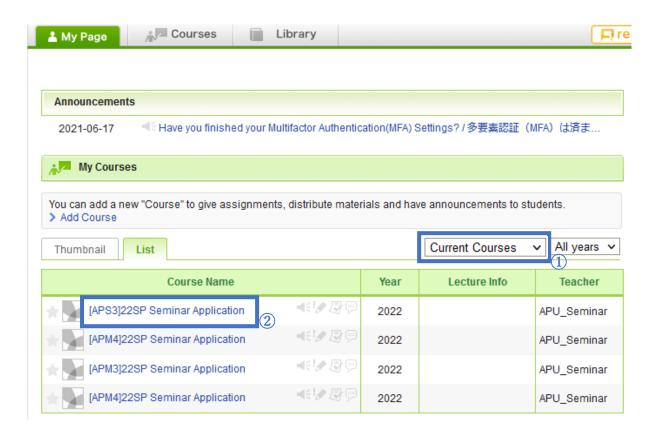
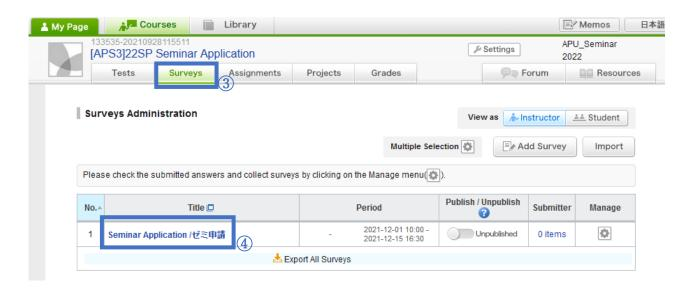
## Application Procedure for Undergraduate Seminar Courses (via manaba)

Application Period:  $2022/6/1(10:00) \sim 2022/6/15$  (16:30 JST)

- 1. Log in to manaba
- 2. ①Go to "Current Courses" and click on ② "22FA Seminar Application"



3. Go to ③"Surveys" and click on ④"Seminar Application"



4. You will see the screen shown below. Click on ⑤"Start"

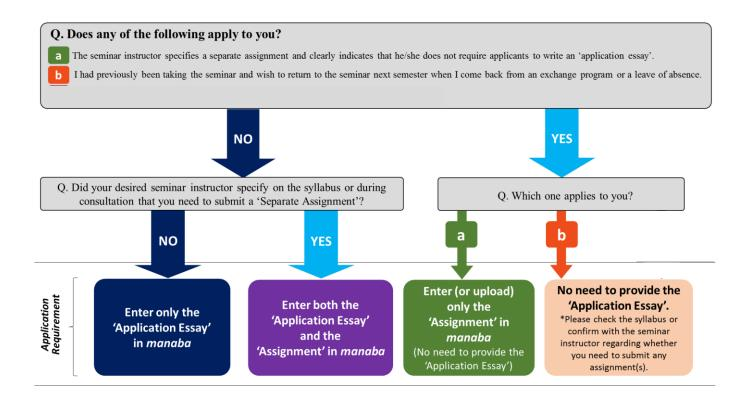


5. Fill in the necessary information, reading the instruction shown on manaba carefully. Select your first choice (required) and second choice (optional) for the main seminar, and sub-seminar (optional only for the 3<sup>rd</sup> year students). \*If only applying for a sub-seminar, keeping your current main seminar registered, please select "Only applying for a sub-seminar". Enter your application essay and submit your assignment if assigned by your instructor. \*\*It is recommended that you prepare the essay beforehand using MS word or any equivalent word processing software. Please read the important notes below carefully.

## Please read the following precautions before submitting your application

\*\*Students are allowed to have up to 2 choices for a main seminar. Note that if you applied for only 1 main seminar and did not get accepted, you will not be able to apply for any other seminar classes for the remainder of the semester. XIf you do not get accepted into your 1st choice main seminar, you will automatically be screened for your 2<sup>nd</sup> choice. If you get accepted in your 2<sup>nd</sup> choice it will be registered as your main seminar. XStudents are only allowed take a main seminar class from within their college. (However, you may take a sub-seminar from either college.) **Notes** X Students are allowed to have only 1 choice for a sub-seminar, and the application procedure and period are the same as for the main seminar. If you want to take a seminar of the other college as a sub seminar, you can take only the sub seminar. ※ If you pass only the sub seminar, and the sub-seminar is that of your college; it will be changed to a main. If the sub-seminar is that of the other college; it will be taken as a sub. Make sure to pay attention to the symbols on the seminar class list: "−", "o", "●", "▲", etc. \*Make sure to consult with your desired seminar supervisor(s) before the application period. **X**As a standard requirement, applicants must provide an essay stating the reason why they wish to apply for the seminar ('application essay'). However, note that there are cases in which applicants are exempted from submitting this essay (\*Refer to the figure below) **Application** Essay / \*In addition to the 'application essay', some seminar instructors may require applicants to submit an Assignment assignment(s). \*Be sure to check the syllabus in advance or ask your seminar instructors directly during individual consultations regarding the application requirements.

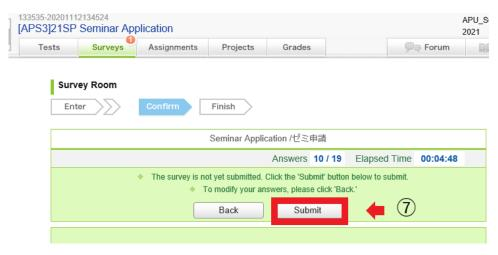
\*As you are to enter the essay and/or assignment directly into the application page in manaba, we strongly recommend that you prepare your essay/assignment beforehand using MS word(or any equivalent word processing software).



6. Click on the 6"Confirm" button after filling in the necessary information.



7. You will see the following screen if you have filled in each item necessary for application. Then, click on ⑦"Submit".



8. Please be sure to the ®"Finish" button is shown in blue.



This completes the application process.

The screening result will be announced on 2022/7/20(Wed.) on our Academic Website (Undergraduate Seminar Course)

Academic Office Undergraduate Seminar Team Email: seminar1@apu.ac.jp