

Taking Quizzes and Tests

Table of Contents



Item	Content	Page
1	About Quizzes	3
2	Taking Quizzes	4
3	(Reference) Question Type List	5-7
4	Checking your Quiz Results	8
5	(Reference) Safe Exam Browser	9

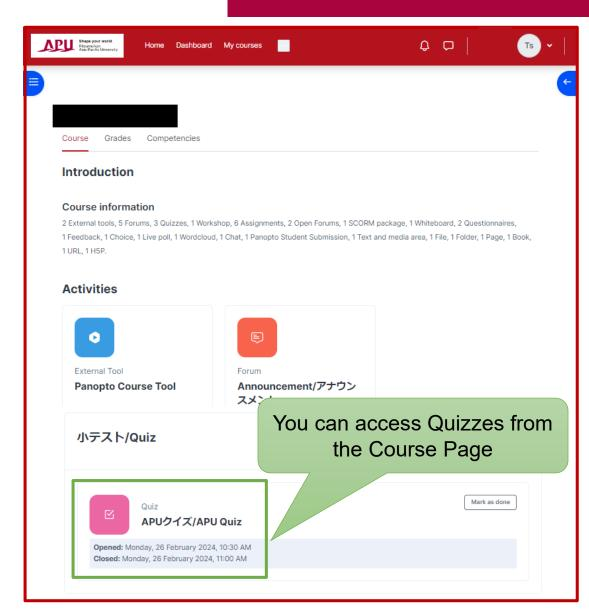
About Quizzes



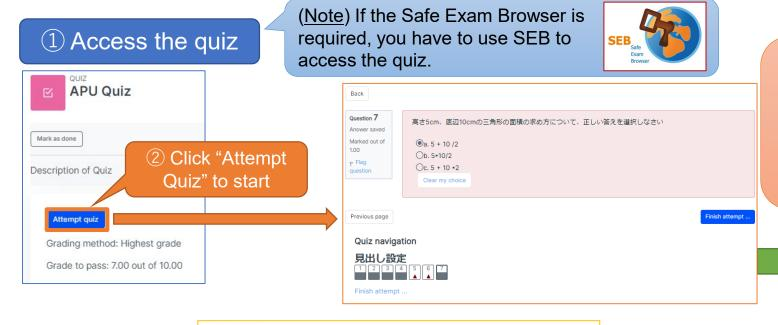
- Examples of what can be done with quizzes:
 - Open response, math questions, multiple choice, etc.
 - Mid-term, Final, and other types of exams

Notes and Warnings

- You cannot take quizzes from a smartphone.
 - Errors will occur, such as you will not be able to save your answers.
- For security reasons, you cannot log into your account on another device while taking a quiz. If you try, you will not be able to submit your quiz.
- Depending on your course instructor, you may be asked to use Moodle's Safe Exam Browser to take quizzes.
 - This browser has been installed on all on-campus PCs in IPS and CAI rooms
 - If you need to install it on your own device, please check the Safe Exam Browser Manual for details.



How to Take Quizzes





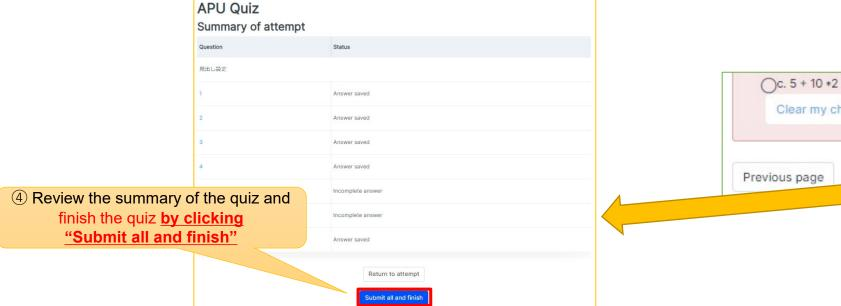
[Notes & Warnings]

Please note, due to increased security settings to help prevent academic misconduct, when taking a Quiz on APU Moodle if you do any of the following after you have started your Quiz, it will cause an error.

- ✓ **Do anything outside the test window**(Do anything on the course page on a different tab)
- ✓ Refresh/reload the page (using F5, etc.), clicking the "Back" button
- ✓ Log-in from a separate device or browser (Using a PC, browser, or smartphone app other than the one being used for the Quiz)

Answer the questions

If the instructor allows you to look at documents, etc. during the Quiz, please be sure to download them BEFORE STARTING THE QUIZ and open the saved file directly.





Question Types



Question Types (1/3)	Description	Example
Multiple Choice	Question format where you select the right answerto a question from multiple options	Select the correct prefecture and capital combination below. a) Hokkaido - Sapporo City b) Kanagawa - Yokohama City c) Oita – Oita City
True/False	Correct or incorrect statements	APU's elevation is 338m. True or False?
Matching	A format in which the correct answer is matched to the question from answer options corresponding to the number of questions shown	Select the prefectural capital below. "Question": "Options" · Hokkaido: Sapporo City/Yokohama City/Oita City · Kanagawa: Sapporo City/Yokohama City/Oita City · Oita: Sapporo City/Yokohama City/Oita City
Short answer	A format to answer a question with an appropriate word or phrase * Grades can vary from 100% to "None" for each response in the case of multiple right answers	Please write the name of the university located at Jumonjibaru, Beppu City, Oita Prefecture. Ritsumeikan Asia Pacific University (5 points) / APU (1 point)
Numerical	Format to answer a question with a numerical value * Correct answers established with a certain error range to the correct numerical value can also be set	How many students are there at APU as of May 2023? 5,796 (Set with an error range of \pm 100)
Essay	Format to answer a question in writing	Please express your views regarding the influence of climate change on tourism in Beppu.

Ounction Types

Calculated simple

Drag and drop

Drag and drop

Drag and drop

[Markers]

words

[image]

[Text]



Question Types				
Question Types (2/3)	Description	Example		
	Multiple shairs guestians in which there are multiple sorrest	Select the correct prefecture and capital combination below.		

(Set the question)

Multiple choice questions in which there are multiple correct All or Nothing answers in the options, and all answers must be correct to Multiple Choice be a correct answer

(All combinations must be correct for the answer to be correct.) a) Hokkaido – Sapporo City b) Kanagawa - Yokohama City c) Oita – Oita City

Format in which the student makes calculations by using wildcards that are replaced by an actual value when taking the quiz (ex. $\{x\}$, $\{y\}$)

(Set the formula) $\{x\}^*\{y\}/2$ (Question shown during the quiz) Find the area of a triangle when base = 12 cm and height = 10 cm.

Find the area of a triangle when base = $\{x\}$ cm and height = $\{y\}$ cm.

Format to answer by setting an answer framework to a background image and having the student drag and drop from options of images or text

Drag the correct prefectural flags from the options below and place them on the map as the prefectural flags for prefectures A~E. (Background) Blank map of the Kyushu region (with prefectural borders and the letters A~G) (Options) Images of prefecture flags for seven prefectures

Format to answer by dragging and dropping a word or phrase that matches the missing part of a text (shown as a blank square) from options

Please drag the appropriate words from the options and fill in the blanks in the following English sentence. Japanese: 私は英語が苦手です。English: I'm [] [] English. Options) [no] [not] [good] [bad] [at] [to]

Format to answer by dragging and dropping markers (text frames) to the correct position on a background image. * The answer frame is not shown (the place to drop is shown with image coordinates)

Drag the correct names of the prefectures from the options below and place them on the map as names of prefectures for prefectures A~E. Blank map of the Kyushu region (with prefectural borders and the letters A~G) (Options) Names of seven prefectures

Select missing A format to fill in the blank text in a statement using a dropdown menu

Select the correct word for the blank in the following text from the options. APU is in Oita Prefecture, [Hiji Town / Beppu City / Oita City], and is run by the school trust 【Ritsumeikan / Beppu University / Waseda】.

Question Types

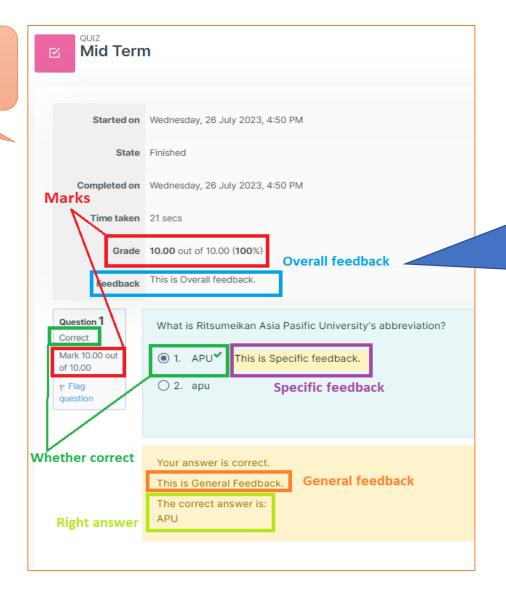


Question Types (3/3)	Description	Example
Random short- answer matching	Automatic creation of question combinations by random combinations of correct answers and short-answer questions. * Can be used when there are multiple questions of the same short-answer type in the question bank	 (Existing short-answer question) Provide APU's elevation as a number → 338 Provide Mt. Tsurumi's elevation as a number → 1375 (Random short-answer question combination) Provide APU's elevation as a number Choose from: 【338 / 1375】 Provide Mt. Tsurumi's elevation as a number Choose from: 【338 / 1375】
Calculated	As with calculated simple, format in which the student makes calculations by use of wildcards that are replaced by an actual value when taking the quiz (ex. {x}, {y}) * The way to set the value range included in the wildcard differs from calculated simple questions.	(Set the question) Find the area of a triangle when base = {x} cm and height = {y} cm. (Set the formula) {x}*{y}/2 (Question shown during the quiz) Find the area of a triangle when base = 12 cm and height = 10 cm.
Embedded answers (Cloze)	A format in which multiple choice problems, short answer problems, and numerical problems can be inserted simultaneously into one question. * Writing in a special format is required	(Example of a written question with a fill-in-the-blank question format) Oita Prefecture's capital is [OOO]. {1:SHORTANSWER:=Oita#Congratulations! ~%50%Beppu#Wrong answer. Beppu is the second largest city in Oita Prefecture after Oita. ~*#Incorrect. The capital of Oita Prefecture is Oita of course.}
Calculated multichoice	A multiple choice question format that includes numerical formulas for calculated questions with wildcards in the options	(Set the question) Select the correct answer for $\{x\} + \{y\}$. (Option 1) $\{=\{x\} + \{y\}\} \rightarrow$ Correct (Option 2) $\{=\{x\} + \{y\} + 1\} \rightarrow$ Incorrect
Description	Input instructions or descriptions you would like to show students while they are taking the quiz. Displaying images is also possible.	"Before proceeding to the next question, please examine the following image and take notes on what you notice." → Instruct the student for the question asking for findings in the image: "The questions from here on require calculations. Please have a calculator ready."

Checking your Quiz Results

APU moodle

After the quiz is finished, the feedback and review options set will be displayed to the student.



Depending on the course instructor, some feedback or information may be shown after the Quiz.

If you have any questions about the Quiz content, please ask your instructor.



Safe Exam Browser (SEB)



■Special Browser for Moodle

- This cannot be used for anything but APU Moodle.
- When the browser is launched, PC functions are limited:
 - Starting up other applications (such as Zoom, other browsers, and Adobe) will be disabled
 - Shortcut key controls such as "Ctrl + C" and "Ctrl + V" will be disabled
- When the "Safe Exam Browser" setting is turned on, you cannot access the Quiz without using SEB
 - SEB is turned off in the default settings, but please be aware of this setting!
- Requirements: Quizzes must be held in IPS or CAI classrooms in Building D
 - SEB can be used on student PCs in IPS and CAI classrooms
 - SEB cannot be used with the teacher's desk PC (due to the dual display setup)
 - When using the SEB on personal devices, please be careful of the following:
 - Input is set to the English keyboard regardless of device (campus PCs have English keyboards)
 - The alphabet is the same, but symbol input will be different (such as "@", "()", ":", ";", etc.).
 - This app cannot be used on smartphones or tablets.
 - If you are having problems using SEB on your device, please use the <u>rental PC locker on the 3rd floor of Building D</u>.
 - Please refer to the application developer webpage for details and information on bugs.

Please see the manual for installation instructions